

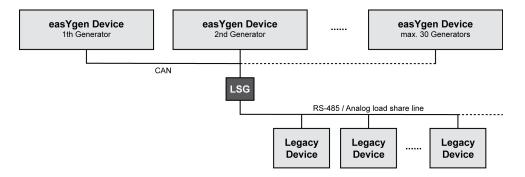


Load Share Gateway (LSG)

DESCRIPTION

The Load Share Gateway (LSG) is a next generation communication converter specifically designed to operate the easYgen-2000 / easYgen-3000 Series and legacy devices (RS-485 bus or analog load share line coupled) in one single load share network.

Example:



FEATURES

- Easy and direct configuration via easYgen
- Converts CAN bus loadshare information into RS-485 data
- Converts CAN bus loadshare information to analog load share line
- Several analog load share line voltage ranges are selectable for a variety of analog load share devices
- Status LEDs for CAN & RS-485 communciation are present
- Robust industrial grade metal housing
- LSG is visualized on the sequencing display screens on the easYgen

Technical requirements

The Load Share Gateway (LSG) works only in combination with:

- easYgen-3100/3200 (Package P2 Software Version 1.12xx & 1.13xx)
- easYgen-3100/3200 (Software Version 1.15xx or higher)
- easYgen-3400/3500 (Software Version 1.17xx or higher)
- easYgen-2000 Series

- Ideal communication converter between easYgen-2000/3000 and legacy analog load share networks
- Easy and direct configuration via easYgen-2000/3000
- Preconfigured operating modes for legacy Woodward and third party devices
- Robust industrial grade aluminium housing
- CAN-to-RS-485 load share line gateway
- CAN-to-analog load share line gateway
- CE marked

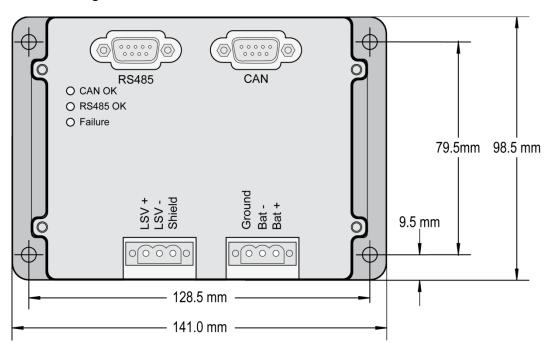
SPECIFICATIONS

Power supply	12/24 Vdc (8 to 40 Vdc)
	max. 3 W
Ambient temperature (operation)	20 to 70 °C / -4 to 158 °F
Ambient temperature (storage)	30 to 80 °C / -22 to 176 °F
Ambient humidity	60°C, 95% RH non-condensing, 5 days
	IEC 60068-2-30, Test Db

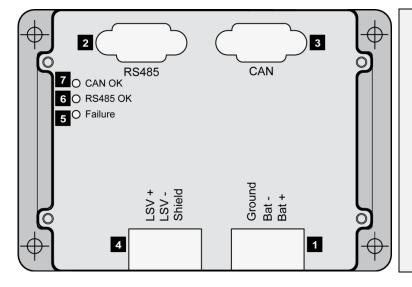
Housing		
Type		Aluminium
Dimensions	WxHxD	141 × 98.5 × 21 mm
Connection		screw/plug terminals 2.5 mm ²
Protection system		IP20
Weight		approx. 280 g
		sted according to applicable EN guidelines

DIMENSIONS

Metal housing

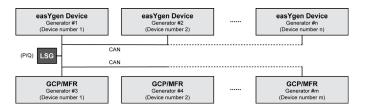


TERMINAL DIAGRAM

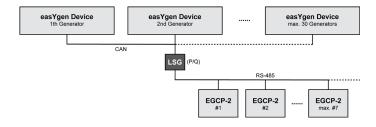


- 1. Power terminal block socket
- 2. RS-485 connector
- 3. CAN connector
- 4. Analog terminal block socket
- 5. Error indication LED
- 6. RS-485 / GCP/MFR CAN / Analog Status Indicator
- 7. easYgen (CAN) Communication Status LED

easYgen connected to GCP/MFR (CAN)



easYgen connected to EGCP-2 (CAN/RS-485)

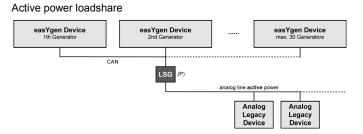


easYgen connected to legacy device (CAN/Analog)

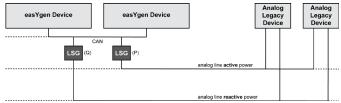
There are two application scenarios possible:

- Examples A shows the applications with one LSG for all easYgen devices
- Examples B shows the applications with one LSG for each easYgen devices

Example A

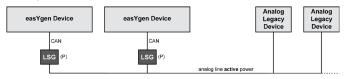


Active and reactive power loadshare

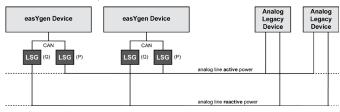


Example B

Active power loadshare



Active and reactive power loadshare





International

Woodward PO Box 1519 Fort Collins CO, USA 80522-1519 1000 East Drake Road Fort Collins CO 80525 Ph: +1 (970) 482-5811 Fax: +1 (970) 498-3058

Europe

Woodward GmbH Handwerkstrasse 29 70565 Stuttgart, Germany Ph: +49 (0) 711 789 54-0 Fax: +49 (0) 711 789 54-100 email: stgt-info@woodward.com

Distributors & Service

Woodward has an international network of distributors and service facilities. For your nearest representative, call the Fort Collins plant or see the Worldwide Directory on our website.

www.woodward.com

Subject to technical modifications.

This document is distributed for informational purposes only. It is not to be construed as creating or becoming part of any Woodward Governor Company contractual or warranty obligation unless expressly stated in a written sales contract.

We appreciate your comments about the content of our publications. Please send comments including the document number below to stgt-doc@woodward.com

© Woodward

All Rights Reserved

37451B - 2011/04/Stuttgart

FEATURES OVERVIEW

	Model	Load Share Gateway (LSG)			
Supported devices	Supported devices				
Woodward EGCP-2		RS-485 (P & Q) ¹			
Woodward SPM-D		$R^2 = 4.99k$			
		$P^3 = 0 - 4V (0 \text{ to } 100\%)$			
		$\mathbf{Q}^4 = 0 - 5V (-85 \text{ to } +85\%)$			
MFR 15		R = 4.99k			
		P = 0 - 4V (0 to 100%)			
Woodward 2301 A		R = 54.90k			
		P = 0 - 3V (0 to 100%)			
Caterpillar LSM		R = 25.00k			
		P = 0 - 3V (0 to 100%)			
Cummins		R = 5.00k			
PCC 3100; PCC 3200; PCC 3201; PCC 3300		P = 0 - 2.5V (-14.1 to +121.9%)			
DOW D 001		Q = 0 - 2.5V (-16.7 to +125.3%)			
POW-R-CON		R = 20.67k			
D 15		P = 0 - 5V (0 to 100%)			
Prepared ⁵		R = 25.00k			
Prepared ⁵		P = -5 - +5V (0 to 100%) R = 25.00k			
Prepared		P = 0 - 7V (0 to 100%)			
GCP/MFR		CAN (P & Q) ¹ – easYgens and			
GCF/MFK		GCP/MFR share the same CAN			
		bus			
I/Os		- Dus			
CAN bus load share line		√			
Analog load share line Analog load share line		V ✓			
RS-485 load share line		→			
LED for CAN Status		<i>,</i>			
LED for RS485/Analog line Status		<i>√</i>			
LED for hus failure visualization		<i>,</i>			
LED for bus failure visualization					
Listings/Approvals CE Marked					
		<u> </u>			
Part Numbers					
, ()	P/N 8444-	1075			
Re-active power load share gateway (Q) ⁴	P/N 8444-	1074			

Operation mode supports one LSG device. This single device is able to share P and Q.

Operation mode supports one LSG device ² R = Resistance ³ P = Active power load share line range ⁴ Q = Reactive power load share line range

⁵ For Load Share devices that meet the specifications shown in the table above.